DAV Public School Gole Market,New Delhi Holiday homework(2023-24)



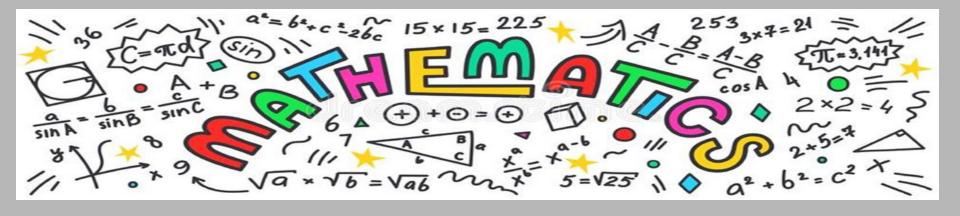


ENJOY VACATION AND DON'T FORGET TO DO YOUR HOMEWORK

SOCIAL SCIENCE

- 1) Conduct a survey among your family or friends to find out which state in India they would like to visit and why.
- 2) Design the posters or drawings that promote the 3R's (Reduce, Reuse, Recycle)
- Create a collage of different jobs that people do, using pictures from magazines or the internet.





Note: All work to be done on A4 size sheets. Concept, Creativity and student's own efforts will be rewarded.

- 1.Learn tables from 2 to 15 and write them twice a week in a separate notebook.
- 2. Practice questions involving basic operations of Addition, Subtraction, Multiplication and Division regularly to gain proficiency over them.

3. ART INTEGRATED PROJECT

Make your own place value arrow cards for 6-digit numbers and learn the concept of place values and expanded form in a fun way.

Refer to the link: https://www.youtube.com/watch?v=BgzqSzBlv8o

4. Research Work



State	Population
Delhi	
Sikkim	
Largest State	
Smallest State	

Sikkim is one of the least densely populated Indian state, whereas due to increasing job opportunities, Delhi is becoming one of the highly populated states. Let us find the population of Delhi, Sikkim, largest and smallest states of India and perform the following:

- a. Compare the populations and arrange them in descending order.
- b. Write the expanded form for the population of largest state of India.
- c. Write the successor and predecessor of population of Sikkim.

5. Take an old calendar. Cut out any 6-digits from it and paste it on an A-4 size sheet. Form the smallest and the greatest number 6-digit number, using each digit once and write the numbers formed on that sheet only.

Science

- A. Find out the names of Indian States where the following plants grow in abundance. Also write the type of climate these plants need to grow. Write your answers neatly along with the pictures in A-4 size sheets.
 - 1. Banana plant
 - 2. Pine tree
 - 3. Coconut tree
 - 4. Mangrove
 - 5. Rubber tree

B. Project- Make your Flower herbarium

Go for a nature walk and collect five different flowers that have fallen down from the plants. Dry and press them in a newspaper for 10 days. Paste them in A4 size sheets with cellotape. Also write the names of collected flowers.




C. Learn and revise all the work done in class notebook.

हिंदी ग्रीष्मकालीन गृहकार्य (2023-2024) विषय वस्तु- 'राज्य विविधता'

नोट- सारा लिखित कार्य ए-4 शीट्स पर करे तथा उन्हें संकलित कर एक सुन्दर फोल्डर मे लगाए -1.भारत के मानचित्र में उत्तर प्रदेश राज्य को दर्शाइए एवं उस राज्य के मुख्य भोजन, पोशाक, त्यौहार (चित्र सहित) तथा भाषाएँ लिखिए ।



2.आपकी दादा-दादी ,नाना-नानी अथवा किसी बुजुर्ग व्यक्ति के द्वारा सुनाई गई किसी एक शिक्षाप्रद कहानी को सचित्र लिखिए।



3. () हास्य है, सबसे बड़ी औषधि

आप सभी को चुटकुले सुनना, पढ़ना और सुनाना अवश्य अच्छा लगता होगा। अब आप लेखक बनकर मजेदार चुटकुले बनाएँ। एक चार्ट पर पाँच चुटकुले बनाकर सुंदर ढंग से उन्हें प्रस्तुत करें।



4.खाद्य पदार्थों के नाम पर आधारित कोई पांच मुहावरों का चयन करते हुए मुहावरों का लट्टू बनाइए । जैसे - घी के दिए जलाना |

नोट :- नीचे दिया गया चित्र आपकी सहायता के लिए उदाहरण मात्र है।




ENGLISH

Activity 1- Read English newspaper headlines daily. Pick up a new word and find its meaning from the dictionary. Find synonyms and antonyms of the word as well. Do this work in a separate thin copy. Read any one story book:
Gulliver's Travels or Harry Potter
Write a report of the book read by you.
BOOK REPORT

Name of the book:


Author's Name:

Major characters and their description:



Activity 2- Make a beautiful travel brochure of your Favourite place and include the following in the travel Brochure:

- 1. Various sightseeing points- all the monuments.
- 2. Various food joints and restaurants.
- 3. Various hotels for comfortable stay.
- 4. Different places for shopping.
- Make the tourists aware of the history of that place and how that place got its name.



<u>Activity 3-</u> Create a collage on famous handicrafts of the participating states of India in G20 Summit. Describe the materials used in making handicrafts.